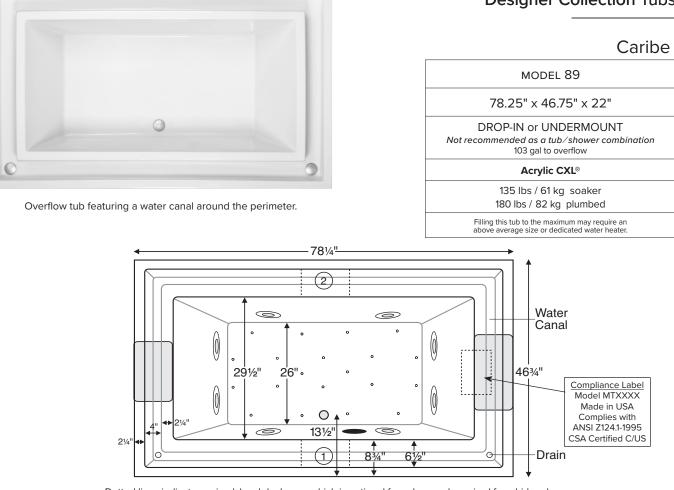

# **Designer Collection** Tubs



Dotted lines indicate a raised, level deck area which is optional for valves and required for whirlpool. Air bath control must be mounted adjacent to the tub and is shipped loose when ordered without deck plugs. Shown with Air Massage and Ultra Whirlpool Package.



**IMPORTANT:** Air baths and tubs with a pre-leveled foam base or frame system add 2-3" to overall tub height.

#### **IMPORTANT ORDERING & INSTALLATION INFORMATION**

- Before ordering or installing, please consider future access to equipment.
- Add proper bedding compound to fully level and support bottom of tub
- · When equipped with an air bath package, pre-leveled foam base or frame system, overall tub height is increased by approx. 2-3" and is designed to install on a flat, level subfloor.
- · Radiance placed on airbath floor will affect placement of air jets. · System components may extend beyond the perimeter of deck.
- A326.3 coefficient of friction and AS HB198:2014 slip tests.
- **ELECTRICAL COMPONENTS & SPECIFICATIONS** Hydrotherapy Package **Components Included** GFCI / 110V Standard Whirlpool 1-15 amp 2-bhp pump Microbubbles Microbubbles pump 1-15 amp Ultra Whirlpool 3-bhp pump, inline heater, ozone 2-20 amp Air Massage heated blower 1-15 amp 1-15 amp Air Massage Elite heated blower, chromatherapy Electrical requirements may change with the addition of optional therapy components. See specific option details or installation information

CSA Certified C/US; B45.5/IAPMO ANSI Z124.1 and ANSI 112.19.7

See the Installation & Operation Manual for more details MTI's Customer Service Monday-Friday 8am-6pm EST 800-783-8827 or service@mtibaths.com

Please measure tub on-site before building tub decking.

· Suction and control locations may vary.

Hydrotherapy Package

Microbubbles with Air

Air with Whirlpool

Air Elite with Ultra

Whirlpool

Air with Ultra Whirlpool

Air Elite with Whirlpool

Microbubbles with Air Elite

· Advise MTI when planning to use a glass enclosure. Relocation of controls may be necessary.

**Components Included** 

2-bhp pump, heated blower

All tubs are compliant with ASTM C 1028-07 coefficient of friction. DoloMatte meets ANSI A137.1/

Microbubbles pump, heated blower

Microbubbles pump, heated blower, chromatherapy

3-bhp pump, inline heater, heated blower, ozone

3-bhp pump, inline heater, heated blower, chromatherapy,

2-bhp pump, heated blower, chromatherapy

- Before discarding tub crate, check for accessories that may be packaged inside.
   All product measurements are ±1/2".
   Specifications and configurations are subject to change without notice.
   Measurements herein supersede all others published prior to publication date below.

ozone

GFCI / 110V

1-20 amp

2-15 amp

2-15 amp

2-20 amp

2-15 amp

2-20 amp

Aromatherapy is eliminated for undermount applications

Air Baths, Pre-Leveled Foam Base or Frame Systems

increase overall height by 2-3".

Caribe MODEL 89 78.25" x 46.75" x 22"

Hydrotherapy Packages	Package Contents	Part #	MSRP
Soaker	Soaking bath - no jets	S89-DI	\$4,230
		S89-UM	
Microbubbles	1 microbubbles infusion port and pump	M89-DI	\$7,220
		M89-UM	
Air Massage	20 air jets, heated air blower, pre-leveled foam base	AST89-DI	\$7,515
		AST89-UM	
Air Massage Elite	30 air jets, heated air blower, Chromatherapy LED lighting, Spa Mode, pre-leveled foam base	AE89-DI	\$9,225
		AE89-UM	
Microbubbles with Air Massage	1 microbubbles infusion port and pump, 20 air jets, heated air blower, pre-leveled foam base	ASTM89-DI	\$9,965
		ASTM89-UM	
Microbubbles with Air Massage Elite	1 microbubbles infusion port and pump, 30 air jets, heated air blower, Chromatherapy LED lighting, Spa Mode, pre-leveled foam base	AEM89-DI	\$11,585
		AEM89-UM	
Standard Whirlpool	6 point-massage jets, 2-bhp pump, inline heater	P89-DI	\$6,800
		P89-UM	
Ultra Whirlpool	8 point-massage jets, 3-bhp pump, inline heater, Ozone	P89U-DI	\$9,210
		P89U-UM	
Air Massage with Standard Whirlpool	6 point-massage jets, 2-bhp pump, inline heater, 20 air jets, heated air blower, pre-leveled foam base	AW89-DI	\$10,085
		AW89-UM	
Air Massage with Ultra Whirlpool	8 point-massage jets, 3-bhp pump, inline heater, 20 air jets, heated air blower, Ozone, pre-leveled foam base	AU89-DI	\$12,495
		AU89-UM	
Air Massage Elite with Standard Whirlpool	6 point-massage jets, 2-bhp pump, inline heater, 30 air jets, heated air blower, Chromatherapy LED lighting, Spa Mode, pre-leveled foam base	AEAP89-DI	\$11,795
		AEAP89-UM	
Air Massage Elite with Ultra Whirlpool	8 point-massage jets, 3-bhp pump, inline heater, 30 air jets, heated air blower, Ozone, Chromatherapy LED lighting, Spa Mode, pre-leveled foam base	AEAP89U-DI	\$13,395
		AEAP89U-UM	

**RECOMMENDED SENSORY THERAPIES** 

#### Chromatherapy

(LE) **\$800** underwater lighting *2 LED lights included* 

#### Audiotherapy

(STEREOBT) **\$1,390** 2 transducers with bluetooth and amplifier (BTREMOTE) **\$600** bluetooth remote (STEREOH202) **\$1,575** 4 transducers *amplifier not included* 

#### Thermaltherapy

(RAD100) **\$1,595** Radiance® 2 heated zones included (HTISOAK) **\$825** 



# For more information on options and accessories go to Acrylic Tub Options at mtibaths.com

# Caribe MODEL 89

<b>Options</b> <i>Must be ordered at time of purchase.</i>	Hydrotherapy Equipment & Cleaning Systems		
Standard Colors White (CWH) DoloMatte available in matte white only. Biscuit (CBS) Not available for DoloMatte.	Must be ordered at time of purchase. Inline Heater maintains water temperature		
Quick Ship reduces lead time (QSPRI) \$430 Please call for availability	For Whirlpools or Stream Bath (HTI) <b>\$570</b> Uses existing pump Cannot be combined with Microbubbles.		
Inline Heater maintains water temperature For Soaker or Air Baths (HTISOAK) <b>\$825</b> Includes a recirculating pump Cannot be combined with Microbubbles.	Whirlpool Cleaning Systems         Fill-Flush (FFSO) \$590         Simple Touch (FFE) \$1,020         Must specify stub-out location on order. See page 1 for location options.		
Virtual Spout high-flow integrated tub filler (FPMJ) <b>\$450</b> Virtual Spout location is left of the overflow, unless otherwise specified on order.	Whirlpool Jets Pump upgrade may be advisable for optimal performance when adding jets.		
<b>Textured Bottom</b> (TXTBTM) Acrylic CXL <sup>®</sup> only <b>\$105</b> DoloMatte <sup>®</sup> exceeds ANSI A137.1/A326.3 and AS HB198 slip tests.	Point-Massage Jet         Extra Point-Massage Jet (EJ) \$315         Micro-Jet from \$360         Jet styles and packages vary. Personalization available.		
Accessories			
Pillows from \$180	Pump Upgrade - 3-bhp (PUMP3) \$315		
Teak Bath Mat (TKMAT3018) <b>\$815</b> Custom sizes also available. Contact MTI for details and pricing.	<ul> <li>Jet Trim Kits</li> <li>For Standard Whirlpool</li> <li>Chrome (TRC) \$270, Brushed Nickel (TRBN) \$725</li> <li>For Ultra Whirlpool</li> <li>Chrome (TRCU) \$370, Brushed Nickel (TRBNU) \$960</li> </ul>		
Teak Tub Tray Slatted (TK-TRAY1) \$500 Solid (TK-TRAY2) \$570			
	Ozonator (OZONE) \$515 Cannot be added to soakers or airbaths without combination hydrotherapy package or HTISOAK		
Installation Options Must be ordered at time of purchase.			
<b>Pre-Leveled Foam Base</b> (PLFOAM) <b>\$295</b> All airbaths include a pre-leveled foam base.	Tile Flange Factory-Installed on 3 sides - rigid ABS (TFK3) <b>\$200</b> Field Install Kit - includes rigid ABS & adhesive (TFKNI) <b>\$185</b>		

# Drains & Overflow Kits

- Caribe toe tap kit in chrome finish included
- Overflow runs along the top perimeter of the tub, providing a deeper soak
- 2 fixed overflow fittings within the channel to facilitate drainage

## Caribe Dual Overflow Toe Tap

PVC Drain Kit Chrome – included with tub Brushed Nickel upcharge (WOCARIBEBN) \$125 Special Finish upcharge (WOCARIBESF) \$1,050

IMPORTANT: Must specify flange location(s) on order of Factory-Installed Flange. Not available with optional Low-Profile Rim.

## CARIBE SINGLE DECK

#### Must be specified at the time of ordering

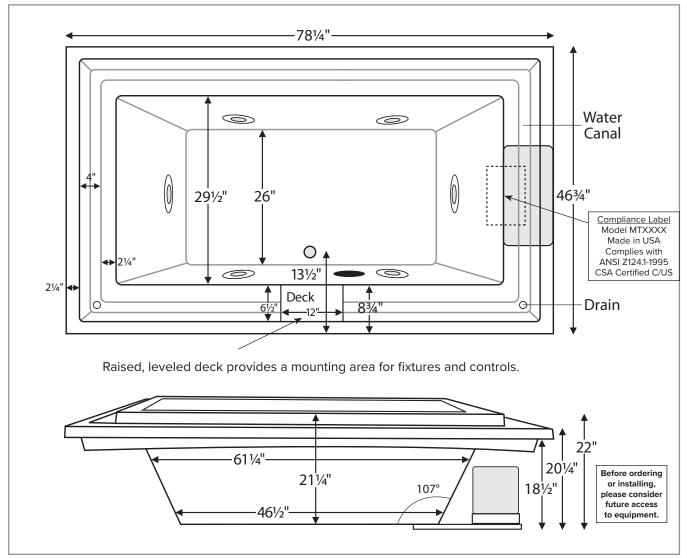
- Caribe may be ordered with a single mounting deck to accommodate deck mounted valves and controls.
- A deck is **required** for mounting the whirlpool controls.
- This 12" x  $6\frac{1}{2}$ " deck may be positioned on either the front or rear side of the tub in the center of the water canal.
- Deck does not interrupt the operation of the overflow function.
- If more mounting space is required, see details for Caribe Dual Decks.

IMPORTANT: , MTI must be advised when a glass enclosure is planned. Controls may need to be relocated.

# Caribe MODEL 89 (Continued) with Optional Single Deck



Shown with single mounting deck.





## CARIBE DUAL DECKS

#### Must be specified at the time of ordering

- Caribe may be ordered with dual mounting decks to accommodate deck mounted valves and controls.
- A deck is **required** for mounting the whirlpool controls.
- $\bullet$  These 12" x 6½" decks are located on the front and rear sides of the tub in the center of the water canal.
- Deck does not interrupt the operation of the overflow function.
- If less mounting space is required, see details for Caribe Single Decks.

IMPORTANT: , MTI must be advised when a glass enclosure is planned. Controls may need to be relocated.

# Caribe MODEL 89 (Continued) with Optional Dual Deck



Shown with dual mounting decks.

