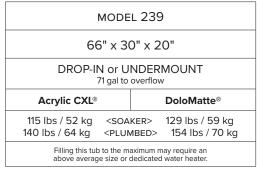
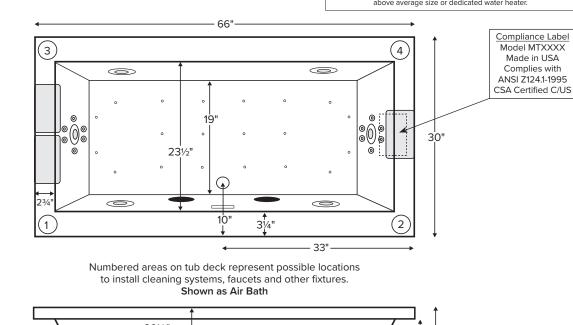
## **Designer Collection** Tubs

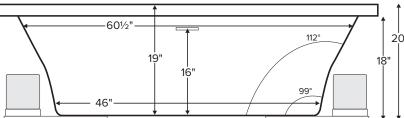
## Andrea<sup>®</sup> 28





Features an integrated slotted overflow with direct toe tap drain.





**IMPORTANT:** Air baths and tubs with a pre-leveled foam base or frame system add 2-3" to overall tub height.

### **IMPORTANT ORDERING & INSTALLATION INFORMATION**

- Before ordering or installing, please consider future access to equipment.
- · Add proper bedding compound to fully level and support bottom of tub. • When equipped with an air bath package, pre-leveled foam base or frame system, overall
- tub height is increased by approx. 2-3" and is designed to install on a flat, level subfloor. · Radiance placed on airbath floor will affect placement of air jets.
- · System components may extend beyond the perimeter of deck.

- Please measure tub on-site before building tub decking.
- Advise MTI when planning to use a glass enclosure. Relocation of controls may be necessary.
- · Suction and control locations may vary.
- All tubs are compliant with ASTM C 1028-07 coefficient of friction. DoloMatte meets ANSI A137.1/ A326.3 coefficient of friction and AS HB198:2014 slip tests.

Hydrotherapy Package	ckage Components Included			
Standard Whirlpool	2-bhp pump	1-15 amp		
Stream Bath	½-bhp, ozone	1-20 amp		
Microbubbles	Microbubbles pump	1-15 amp		
Ultra Whirlpool	2-bhp pump x 2, inline heater, ozone	2-20 amp		
Air Massage	heated blower	1-15 amp		
Air Massage Elite	heated blower, chromatherapy	1-15 amp		
Air Massage w/ Stream Bath	½-bhp pump, heated blower, ozone	1-20 amp		
Air Massage Elite w/ Stream Bath 1/2-bhp pump, heated blower, chromatherapy,		1-20 amp		
Electrical requirements may change with the addition of optional therapy components. See specific option details or installation information. CSA Certified C/US; B45.5/JAPMO ANSI Z124.1 and ANSI 112.19.7				

**ELECTRICAL COMPONENTS & SPECIFICATIONS** 

Hydrotherapy Package	Components Included	GFCI / 110V	
Microbubbles with Air	Microbubbles pump, heated blower	1-20 amp	
Microbubbles with Air Elite	Microbubbles pump, heated blower, chromatherapy	2-15 amp	
Air with Whirlpool	2-bhp pump, heated blower	2-15 amp	
Air with Ultra Whirlpool	2-bhp pump x 2, inline heater, heated blower, ozone	2-20 amp	
Air Elite with Whirlpool	2-bhp pump, heated blower, chromatherapy	2-15 amp	
Air Elite with Ultra Whirlpool	2-bhp pump x 2, inline heater, heated blower, chromatherapy, ozone	2-20 amp	

See the Installation & Operation Manual for more details MTI's Customer Service Monday-Friday 8am-6pm EST 800-783-8827 or service@mtibaths.com

Before discarding tub crate, check for accessories that may be packaged inside.
 All product measurements are ±1/2".
 Specifications and configurations are subject to change without notice.
 Measurements herein supersede all others published prior to publication date below.

Aromatherapy is eliminated for undermount applications

• Air Baths, Pre-Leveled Foam Base or Frame Systems

increase overall height by 2-3".

Andrea<sup>®</sup> 28 MODEL 239 66" x 30" x 20"

Hydrotherapy	Package Contents	Acrylic C	XL®	DoloMat	te®
Packages	Package Contents	Part #	MSRP	Part #	MSRP
Soakor	Soaking bath - no jets, integrated slotted overflow with toe-tap drain kit in chrome.	S239-DI	\$2,685	S239DM-DI	\$3,225
		S239-UM		S239DM-UM	
Stream Bath 6 sic	5 side vents, 2 end vents, 1/2 bhp pump, Ozone, integrated slotted	SM239-DI	\$4,975	SM239DM-DI	\$5,515
Stream Dati	overflow with toe-tap drain kit in chrome.	SM239-UM		SM239DM-UM	
Microbubbles	1 microbubbles infusion port and pump, integrated slotted overflow with toe-tap drain kit in chrome.	M239-DI	\$5,675	M239DM-DI	\$6,215
		M239-UM		M239DM-UM	
Air Massage	20 air jets, heated air blower, Aromatherapy, pre-leveled foam base,	AST239-DI	\$5,970	AST239DM-DI	\$6,510
	integrated slotted overflow with toe-tap drain kit in chrome.	AST239-UM		AST239DM-UM	
Air Massage Elite	30 air jets, heated air blower, Aromatherapy, Chromatherapy LED lighting, Spa Mode, pre-leveled foam base, integrated slotted	AE239-DI	\$7,680	AE239DM-DI	\$8,220
7 in Massage Ente	overflow with toe-tap drain kit in chrome.	AE239-UM	\$7,000	AE239DM-UM	
Stream Bath with	6 side vents, 2 end vents, 1/2 bhp pump, Ozone, 20 air jets, heated air blower, Aromatherapy, pre-leveled foam base, integrated slotted overflow with toe-tap drain kit in chrome.	ASTSM239-DI	\$7,810	ASTSM239DM-DI	\$8,350
Air Massage		ASTSM239-UM		ASTSM239DM-UM	
Stream Bath with	6 side vents, 2 end vents, 1/2 bhp pump, Ozone, 30 air jets, heated air blower, Aromatherapy, Chromatherapy LED lighting, Spa Mode, pre-leveled	AESM239-DI	\$9,700	AESM239DM-DI	\$10,240
Air Massage Elite	foam base, integrated slotted overflow with toe-tap drain kit in chrome.	AESM239-UM		AESM239DM-UM	
Microbubbles with Air Massage	1 microbubbles infusion port and pump, 20 air jets, heated air blower, Aromatherapy, pre-leveled foam base, integrated slotted overflow with toe-tap drain kit in chrome.	ASTM239-DI	\$8,420	ASTM239DM-DI	\$8,960
		ASTM239-UM		ASTM239DM-UM	
Microbubbles with	1 microbubbles infusion port and pump, 30 air jets, heated air blower, Aromatherapy, Chromatherapy LED lighting, Spa Mode, pre-leveled foam base, integrated slotted overflow with toe-tap drain kit in chrome.	AEM239-DI	\$10,040	AEM239DM-DI	\$10,580
Air Massage Elite		AEM239-UM		AEM239DM-UM	
Standard Whiribool	point-massage jets, 2-bhp pump, integrated slotted overflow with oe-tap drain kit in chrome.	P239-DI	\$4,815	P239DM-DI	\$5,355
		P239-UM		P239DM-UM	
Liltra M/birlbaal	6 point-massage jets, 12 micro-jets with Tsubo massage, 2 2-bhp	P239U-DI	\$6,610	P239UDM-DI	\$7,150
	pumps, inline heater, Ozone, integrated slotted overflow with toe- tap drain kit in chrome.	P239U-UM		P239UDM-UM	
Air Massage with Aromather	6 point-massage jets, 2-bhp pump, 20 air jets, heated air blower, Aromatherapy, pre-leveled foam base, integrated slotted overflow	AW239-DI	\$8,100	AW239DM-DI	\$8,640
	with toe-tap drain kit in chrome.	AW239-UM		AW239DM-UM	
Alf Massage with	6 point-massage jets, 12 micro-jets with Tsubo massage, 2 2-bhp pumps, inline heater, 20 air jets, heated air blower, Aromatherapy, Ozone, pre-leveled foam base, integrated slotted overflow with toe-tap drain kit in chrome.	AU239-DI	\$9,895	AU239DM-DI	\$10,435
		AU239-UM		AU239DM-UM	
Air Massage Elite with	6 point-massage jets, 2-bhp pump, 30 air jets, heated air blower, Aromatherapy, Chromatherapy LED lighting, Spa Mode, pre-leveled foam base, integrated slotted overflow with toe-tap drain kit in chrome.	AEAP239-DI	\$9,810	AEAP239DM-DI	\$10,350
		AEAP239-UM		AEAP239DM-UM	
Air Massage Elite with	6 point-massage jets, 12 micro-jets with Tsubo massage, 2 2-bhp pumps, inline heater, 30 air jets, heated air blower, Aromatherapy, Ozone, Chromatherapy LED lighting, Spa Mode, pre-leveled foam base integrated slotted overflow with toe-tap drain kit in chrome.	AEAP239U-DI	\$10,795	AEAP239UDM-DI	\$11,335
Ultra Whirlpool		AEAP239U-UM		AEAP239UDM-UM	

RECOMMENDED SENSORY THERAPIES

### Chromatherapy

(LE) **\$800** underwater lighting *2 LED lights included* 

### Audiotherapy

(STEREOBT) **\$1,390** 2 transducers with bluetooth and amplifier (BTREMOTE) **\$600** bluetooth remote

(STEREOH202) **\$1,575** 4 transducers amplifier not included

### Thermaltherapy

(RAD100) **\$1,595** Radiance® 2 heated zones included (HTISOAK) **\$825** 



# For more information on options and accessories go to Acrylic Tub Options at mtibaths.com

## Andrea<sup>®</sup> 28 MODEL 239

<b>Options</b> <i>Must be ordered at time of purchase.</i>	Hydrotherapy Equipment & Cleaning Systems			
Standard Colors White (CWH) DoloMatte available in matte white only.	Must be ordered at time of purchase.			
Biscuit (CBS) Not available for DoloMatte. Quick Ship reduces lead time (QSPRI) \$430 Please call for availability	Inline Heater maintains water temperature For Whirlpools or Stream Bath (HTI) <b>\$570</b> Uses existing pump			
Inline Heater maintains water temperature For Soaker or Air Baths (HTISOAK) <b>\$825</b> Includes a recirculating pump Cannot be combined with Microbubbles.	Cannot be combined with Microbubbles. Whirlpool Cleaning Systems Fill-Flush (FFSO) \$590 Simple Touch (FFE) \$1,020			
Virtual Spout high-flow integrated tub filler (FPMJ) \$450	Must specify stub-out location on order. See page 1 for location options.			
Virtual Spout location is left of the overflow, unless otherwise specified on order.  Grab Bars from \$330 Selections vary. Personalization available.	<ul> <li>Whirlpool Jets Pump upgrade may be advisable for optimal performance when adding jets.</li> <li>Point-Massage Jet         <ul> <li>Extra Point-Massage Jet (EJ) \$315</li> <li>Micro-Jet from \$360</li> <li>Jet styles and packages vary. Personalization available.</li> </ul> </li> </ul>			
Textured Bottom (TXTBTM) Acrylic CXL® only <b>\$105</b> DoloMatte® exceeds ANSI A137.1/A326.3 and AS HB198 slip tests.				
Low-Profile Rim - reduces rim height to 1" (LPR) \$265	Pump Upgrade - 3-bhp (PUMP3) \$315			
Accessories	Jet Trim Kits For Standard Whirlpool			
Pillows from \$180	Chrome (TRC) \$270, Brushed Nickel (TRBN) \$725			
Teak Bath Mat (TKMAT3018) <b>\$815</b> Custom sizes also available. Contact MTI for details and pricing.	For Ultra Whirlpool Chrome (TRCU) <b>\$370</b> , Brushed Nickel (TRBNU) <b>\$960</b>			
Teak Tub Tray       Solid (TK-TRAY2) \$500         Solid (TK-TRAY2) \$570	<b>Ozonator</b> (OZONE) <b>\$515</b> Cannot be added to soakers or airbaths without combination hydrotherapy package or HTISOAK.			
Installation Options Must be ordered at time of purchase.				
Pre-Leveled Foam Base (PLFOAM) \$295 All airbaths include a pre-leveled foam base. Pre-Leveled Frame and Foam Base (PLF) \$740 Pre-Leveled Frame and Foam Base with Skirting (Acrylic CXL® tubs only) For pricing and details go to mtibaths.com	Tile Flange Factory-Installed on 3 sides - rigid ABS (TFK3) <b>\$200</b> Field Install Kit - includes rigid ABS & adhesive (TFKNI) <b>\$185</b> IMPORTANT: Must specify flange location(s) on order of Factory-Installed Flange. Not available with optional Low-Profile Rim.			
Drains & Overflow Kits Must be ordered at time of purchase				
Integrated Toe Tap	Brass Tailpiece (WIOBS) \$85			

# Slotted Overflow

PVC drain - Chrome (SLOTIOC) included

### Finish Upcharge

Brushed Nickel (SLOTIOBNU) +**\$65** Polished Nickel (SLOTIOPNU) +**\$105** White (SLOTIOWHU) +**\$65** 

### Round Overflow

Chrome (RIOBC) may substitute slotted overflow

## Finish Upcharge

Brushed Nickel (RIOBN) +**\$120** Polished Nickel (RIOPN) +**\$120** White (RIOWH) +**\$120**  Brass Tailpiece (WIOBS) \$85 May be ordered separately

