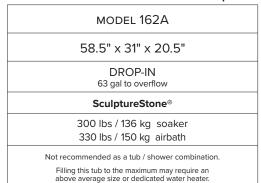
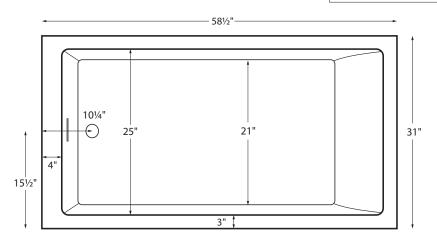




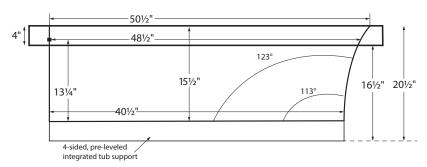
Features an integrated overflow.

# Maddux Drop-In





#### Shown above as a Soaker.



## **ELECTRICAL COMPONENTS & SPECIFICATIONS**

Required Electrical Service - 110 Volt

Hydrotherapy Package	Components Included	GFCI
Air Massage	heated blower	1-15 amp

Electrical requirements may change with the addition of optional therapy components. See specific option details or installation information. CSA Certified C/US; ANSI Z124.1 and ANSI 112.19.7 and ANSI 112.19.7

See the Installation & Operation Manual for more details. MTI's Customer Service: Monday-Friday 8am-6pm EST 800-783-8827 or service@mtibaths.com

### IMPORTANT ORDERING & INSTALLATION INFORMATION

- Before ordering or installing, please consider future access to equipment.
- Standard rim height on drop-in models is 4". Over 4" available upon request.
- · Pre-leveled integral pedestal supports tub on a flat, level subfloor.
- Includes an integrated overflow with toe tap drain kit. May be specified without an overflow (see local codes before ordering without an overflow).
- · Air baths require job site preparation for remote installation of the blower and required check valve. Check valve must be installed higher than the rim of the tub.
- · Waterproof remote control included with air bath. Keypad shipped loose may be remote mounted on nearby surface/wall.
- Faucet valves cannot be mounted on this tub model.

- Before discarding tub crate, check for accessories that may be packaged inside.
   All product measurements are +1/2".
   Specifications and configurations are subject to change without notice.
   Measurements herein supersede all others published prior to publication date below.



For more information on options and accessories go to SculptureStone® Tubs Options on mtibaths.com

Maddux Drop-In MODEL #: 162A 58.5" x 31" x 20.5"

- Blower & required check valve for airbath must be remote mounted.
- Check valve must be installed higher than the rim of the tub.
- See the Installation & Operation Manual for more details.

Hydrotherapy	Package Contents	Part #	Finish	MSRP
Soaker	Soaking bath - no jets. Includes an integrated slotted overflow with a	S162A	soft matte	\$10,305
	toe-tap drain kit.	S162AGL	hand-polished gloss	\$11,155
Air Bath	r jets, heated air blower, keypad, waterproof remote control	AST162A	soft matte	\$15,425
	integrated slotted overflow with a toe-tap drain kit.	AST162AGL	hand-polished gloss	\$16,275

## **Options** Must be ordered at time of purchase

Quick Ship (QSPRI2) \$1,025 reduces lead time

Please call for availability

Standard Color White

Biscuit Color Upgrade (SSBI) \$310

Additional material colors available for projects only. Please call MTI.

Tile Flange Factory Installed

1 Side (TFK1) **\$175,** 2 Side (TFK2) **\$185,** 3 Side (TFK3) **\$200** 

Must specify flange location(s) upon ordering

Field Install Tile Flange Kit (TFKNI) \$185

Includes adhesive

# Boutique Accessories Packaging / Handling Fee Applies

SculptureStone® Bathroom Table

(TABLE) **\$825** matte finish

(TABLEGL) \$1,235 gloss finish

Order with tub for best color match

### Accessories

**Teak Bath Mat** (TKMAT3018) **\$815** Measures 30" x 17.5" x 1" *Custom sizes also available. Contact MTI for details.* 

**Teak Tub Tray** 

Slatted (TK-TRAY1) \$500 Solid (TK-TRAY2) \$570

Order with tub for best fit

### Drains & Overflow Kits Must be ordered at time of purchase

### Toe Tap Drain Cover Finishes

PVC drain - Chrome included

- +\$50 upcharge Br. Nickel (WIOBN), Pol. Nickel (WIOPN)
- +\$85 upcharge Matte Black (WIOMB)
- +\$105 upcharge Oil-Rubbed Bronze<sup>+</sup> (WIOOR)
- +\$640 upcharge Special Finish\* (WIOSF)

Send finish sample to MTI Baths for best match.

### Toe Tap SculptureStone® Drain Cover Finishes

Upgrade is in lieu of standard chrome to tap drain cover.
White only

- +\$90 upcharge Matte Finish (SSWIOMT)
- +\$110 upcharge Gloss Finish (SSWIOGL)

Brass Tailpiece (WIOBS) \$85 in addition to finish charge listed above

Quick Drain Kit (WOQ) \$460

